
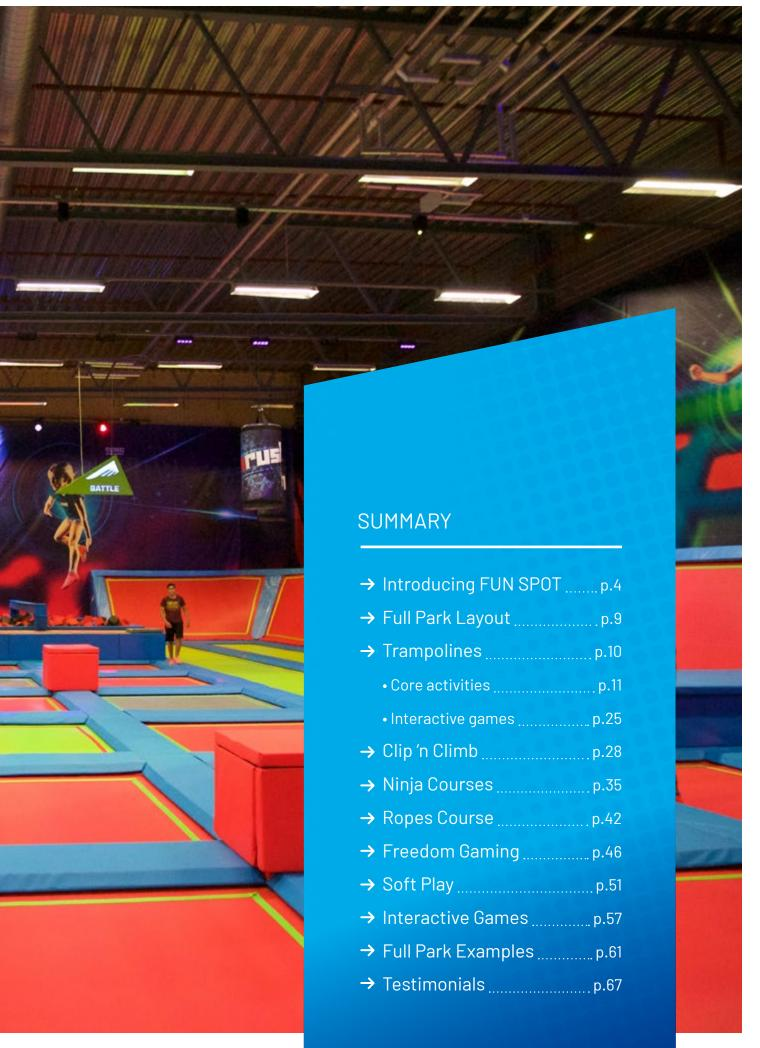


We Manufacture Fun!

PRODUCT CATALOG

Everything you need to open and manage a high performing family entertainment center.





WHO IS FUN SPOT?

Started in the USA in the 1970's, Fun Spot has become a worldwide leader in the design and manufacture of indoor adventure parks.

Integrated into the ABEO group in 2018, FUN SPOT is now a One Stop Shop Solution that offers answers to all your questions about running a family entertainment center business, and a full portfolio of products including trampolines, ninja courses, ropes courses, jr. play areas, interactive games and much more.



Fun Spot around the world



THE CURRENT MARKET

We have seen our market evolve during the last few years, due to technological development and the Covid19 pandemic. With our experience in the market and our up-to-date market studies we are able to say that:



Investors
are looking for a secure
business with growth
opportunities to invest in.

They want to be beneficial to society and to make their visitors happy.



Visitors
are looking for longlasting experiences
rather than material
possessions and are
willing to spend more
money on them.



Families want to spend more guilt-free time together.



People want to stay fit and active while having fun.



Parents
are worried their children
are spending too much
time online.

WHY CHOOSE FUN SPOT?

Fun Spot Strengths

Our business is built on the idea that product and service excellence must be a constant pursuit.

We achieve excellence by managing every detail with our customers' needs and goals in mind. This is the philosophy that guides us to create your leisure centre



One stop shop solution In house expertise, quality products, and the best partners give you everything your business needs to thrive



Full customizable solution Choose from a wide range of colors and the latest technology to personalize your park



Expert sales team
made up of industry
professionals who deliver a
customer driven approach
to match your needs



Quality, safety and operationnal tools:
Helping you build and manage a safe, high performing park is our top priority

Process BUILDING REQUIREMENTS Site selection and design Overcoming building constraints to meet safety standards Optimised layout and customer' flow



BUILDING YOUR DREAM FACILITY

• Working with you to personalize your arena and create dedicated graphics boards for a unique design



INSTALLATION

- Installation technicians
- Completion pack and maintenance manual





TRAINING

- On-site training prior to opening for you and your staff
- Operational support with manuals: maintenance, incident management, technical information and duties, management advice





CUSTOMER SERVICE AND MAINTENANCE

- Certified service centre
- Yearly maintenance and upgrade operations
- Access to operational tools



Warranty

Questions & Answers

Many of you contact us in the early stages of your location search. We receive many questions, and we are more than happy to answer them.

?

What is the minimum size and height I need for my multiactivity center?

The size of your space will depend upon your needs and resources. There's no single ideal park size, but here's a couple useful guidelines.

You can operate a successful small size facility with 5,000 sq ft dedicated to attractions. If your market and budget supports a big size center, plan to dedicate 18,000 sq ft or more to attractions.

To make a point about the height clearance, it will depend on the activity you want. To install trampoline activities, ceiling height must be at least 18 ft; for Clip 'n Climb challenges, you will need 22 ft.

?

How many attractions can I have in my building?

Throughout this catalog, you'll see minimum dimensions for each attraction. This will help you begin to envision the options for your space. To help you get more specific, Fun Spot designers can advise you on the right mix of challenges and can provide you with renderings and fly-through videos to help you make great decisions.

?

What is the budget needed to start my park?

The budget needed to start your park will depend on many factors. We've leveraged our experience helping people open parks around the world to create an e-book that includes cost estimates and other useful considerations.

DOWNLOAD Fun Spot e-book

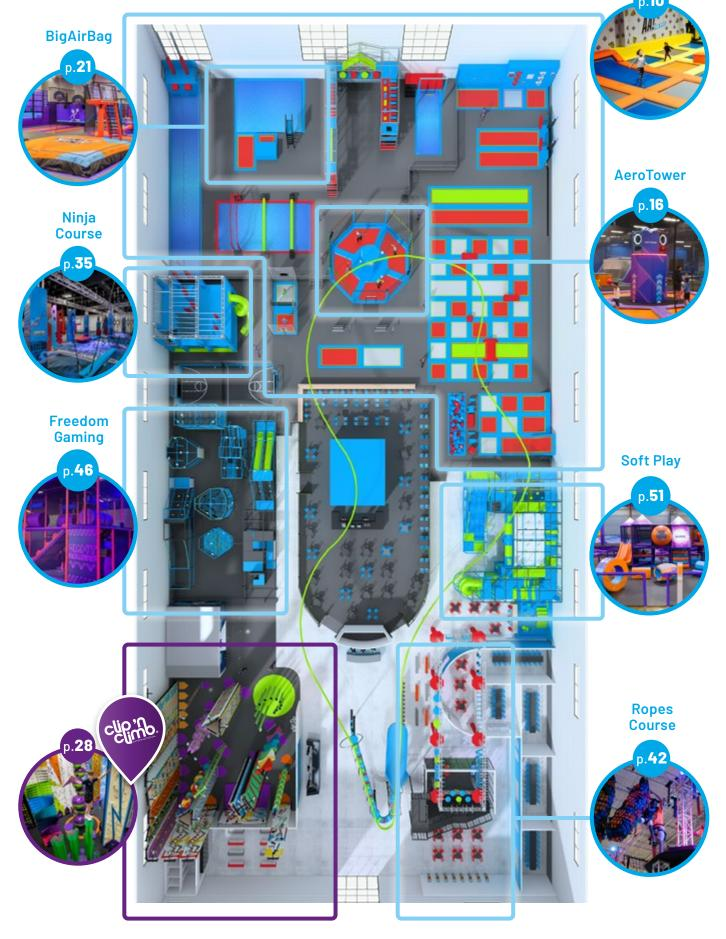
CONTACT US FOR MORE INFORMATION!

sales@funspot.com



FULL PARK

Trampoline attractions





TRAMPOLINE ATTRACTIONS

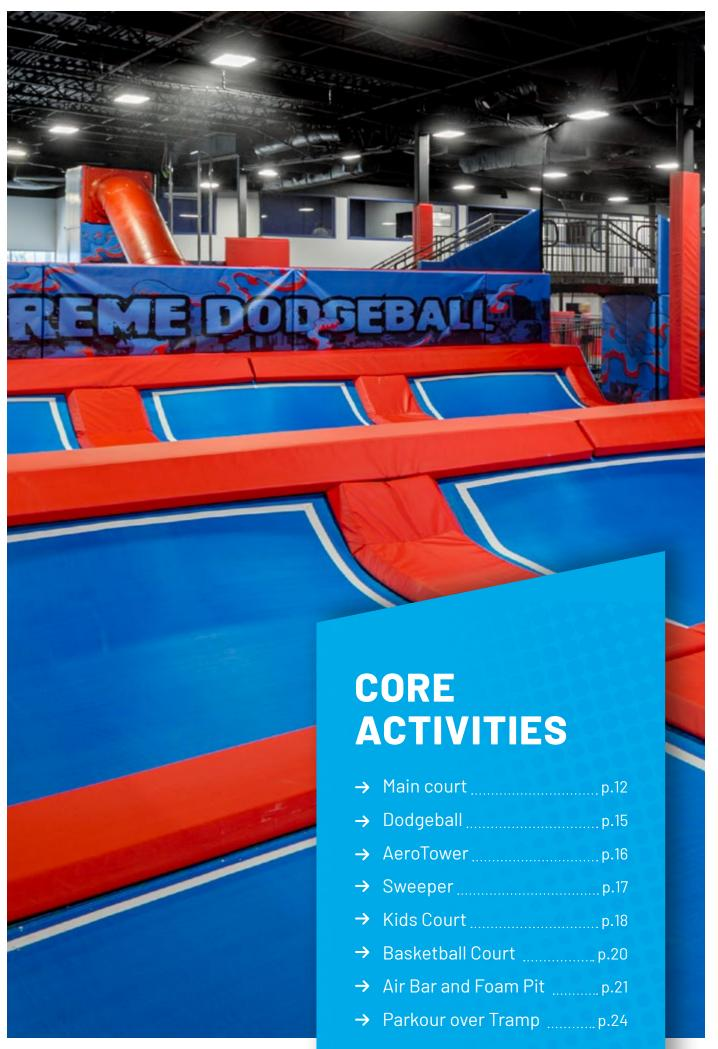
Since 1989, we have been producing colorful and durable trampoline fabrics. This is our core business and we have fully participated in the evolution of this activity over the last decade. That is why we now offer a long list of complementary activities that will allow you to stand out from your competitors.

OUR SAFETY CHECKLIST:

- Our products and facilities are certified to ASTM F2970-22 and BS PAS 5000-2017 standards.
- We provide checklists for routine inspections.
- To ensure staff readiness, we provide a comprehensive training service.
- An annual maintenance contract is the best way to ensure quality and safety.

- → Core activities _____p.11
- → Interactive gamesp.26
- → Color personalizationp.29







CORE ACTIVITIES MAIN COURT

The Main Court within any trampoline park is the core zone where visitors develop their skills and enjoy discovering the different options trampolining can offer.

Key features:

- → 100% customizable, regardless of the columns we can design the main court anyway you like!
- → A good size is 1/3 of the park.
- → Note that curved wrap up mats can be used for angled walls.

Technical info:

Capacity per hour	150 jumpers
Staff required	1 monitor / 32 jumpers
Minimum ceiling height	18 ft
Minimum area	+ 214 sq ft

How to customize it?



Color Customization of all the materials (see p.29)



Glow under UV light colors



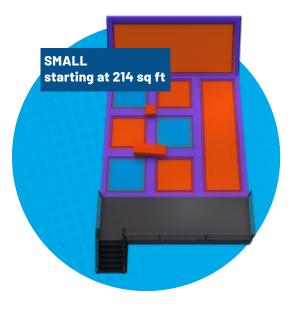
Create your
own graphics with
our design team
(E.g.: Your logo printed al
around the arena)



3 main court examples :

There are countless possibilities to create your own arena. The most important thing is to think about your target and how big you want the area to be.


Here are some examples to give you some ideas.



Capacity	8 at the same time
Number of features	Angled wall Long lane Jump boxes Mini cube
Minimum area	+ 214 sq ft

Capacity	35 at the same time
cupacity	oo at the same time
Number of features	Angled wall Long lane Jump boxes Flip & Run Mini cubes Slide trampoline Wrap up trampoline
Minimum area	+ 985 sq ft





Capacity	70 at the same time
Number of features	Angled wall Long lane Jump boxes Flip & Run Mini cubes Slide trampoline Wrap up trampoline
Minimum area	+ 1805 sq ft

Our features: 02 01 Mini cubes 03 Angled walls Flip'n Run Mini cubes 05 Long lanes 08 06 07 Wrap up mats Elevated ramps Jump boxes



CORE ACTIVITIES DODGEBALL

Featuring middle ramp-up surfaces and multiple styles, Xtreme Dodgeball supports mega-active play in a safe and visually stimulating space that is totally customisable to your brand and architecture.

Key features:

- Everything is custom, we design your dodgeball court to maximise your space
- Open view with no high angle walls, which allows spectators to observe multiple games at one time

Technical info:

CPARTAN

Capacity per hour	270 jumpers
Staff required	1 monitor shared with other attractions
Minimum ceiling height	18 ft
Minimum area	525 sq ft

How to customize it?



Color Customization of all the materials (see p.29)



Glow under UV light colors



Create your own graphics with our design team (E.g.: Your logo printed all around the arena)



AERO TOWER

Out newest innovation integrates AeroStrike technology by Rugged Interactive. Up to 4 players shoot balls at auto return targets while bouncing on trampolines, testing hand-eye coordination and providing great aerobic activity.

Key features:

- → The top of AeroTower moves back and forth while the base remains stationery, providing a unique and challenging basketball-style experience.
- → 2-player teams or individuals compete against the clock to make as many baskets as possible within the time limit.
- → Super safe with nets to protest players from balls in motion.

Technical info:

Capacity per hour	96 jumpers
Staff required	1 monitor shared with other attractions
Minimum ceiling height	18 ft
Minimum area	158 sq ft







CORE ACTIVITIES SWEEPER

Try jumping over the rotating inflatable arm as the speed slowly increases! The patented attraction has earned its place as our most popular attraction. On-going innovation means it just keeps getting better.

Key features:

- → The speed control of the inflatable arm can be managed easily by the operator thanks to a control box.
- → To make sure safety is 100% controlled, whenever the arm makes contact, the clutch engages and prevents hard knocks.

Technical info:

Capacity per hour	80 jumpers
Staff required	1 monitor shared with other attractions
Minimum ceiling height	18 ft
Minimum area	158 sq ft

How to customize it?



Color Customization of all the materials



Glow under UV light colors



Create your own graphics with our design team





CORE ACTIVITIES KID'S COURT

Provide little kids with a memorable, magical, and fun experience with Kid's Court. It is safely designed to develop and engage little brains and bodies.

Key features:

- → We design your Kid's court to maximise your space and to make sure a parent or guardian remains present or can even sit close and participate.
- → We suggest including an overflowing foam pit to add extra fun to the court and offer an intermediate activity for the ones who cannot jump yet!

Technical info:

Capacity per hour	120 jumpers
Staff required	1 monitor / 32 jumpers
Minimum ceiling height	18 ft
Minimum area	165 sq ft

How to customize it?



Color Customization of all the materials (see p.29)



Glow under UV light colors



Create your own graphics with our design team (E.g.: Your logo printed all around the arena)

Our features: 03 Slide trampoline Mini cubes angled feature Wrap up mat 04 **Cradles drums** 05 **Fun Cube** 06 07 **Foam Cubes Elevated** ramps Large block



BASKETBALL COURT

This is a must have in an essential trampoline park package. Each lane allows for high flying fun as you try to practice your hardwood skills on trampolines.

Key features:

- → Engineered to withstand commercial grade use so that children can hang off hoops
- → If the space allows it, we recommend having a 2 lanes set with different heights to fit any age.
- → It can be fitted with a hydraulic post that moves up and down
- → It is a perfect combination with Dodgeball and Kid's court

Technical info:

Capacity per hour	120 jumpers / lane
Staff required	1 monitor shared with other attractions
Minimum ceiling height	18 ft
Minimum area	48 sq ft

How to customize it?



Color Customization of all the materials (see p.29)



Glow under UV light colors



Create your own graphics with our design team (E.g.: Your logo printed all around the arena)





CORE ACTIVITIES AIR BAG & FOAM PIT

Another essential feature of a trampoline park is the Air Bag area or Foam Pit. This area remains the most popular attraction within a trampoline park because it is something that allows you to go crazy and that you will not find at home.

Key features:

- → Flooring options: Airbag and foam pit.
- → All materials have been chosen to make sure all the activity options are 100% safe
- Frame options: Stand alones and Multi pit event (see examples on the next pages)
- → Featured partners: Big Air Bag

customize it?

How to



Color Customization of all the materials (see p.29)



Plexiglass protection on the entry



Print your logo on the Airbag

21

Technical info:

Capacity per hour

Foam cubes: 150
Air bag: 200

Staff required

1 monitor shared with other attractions

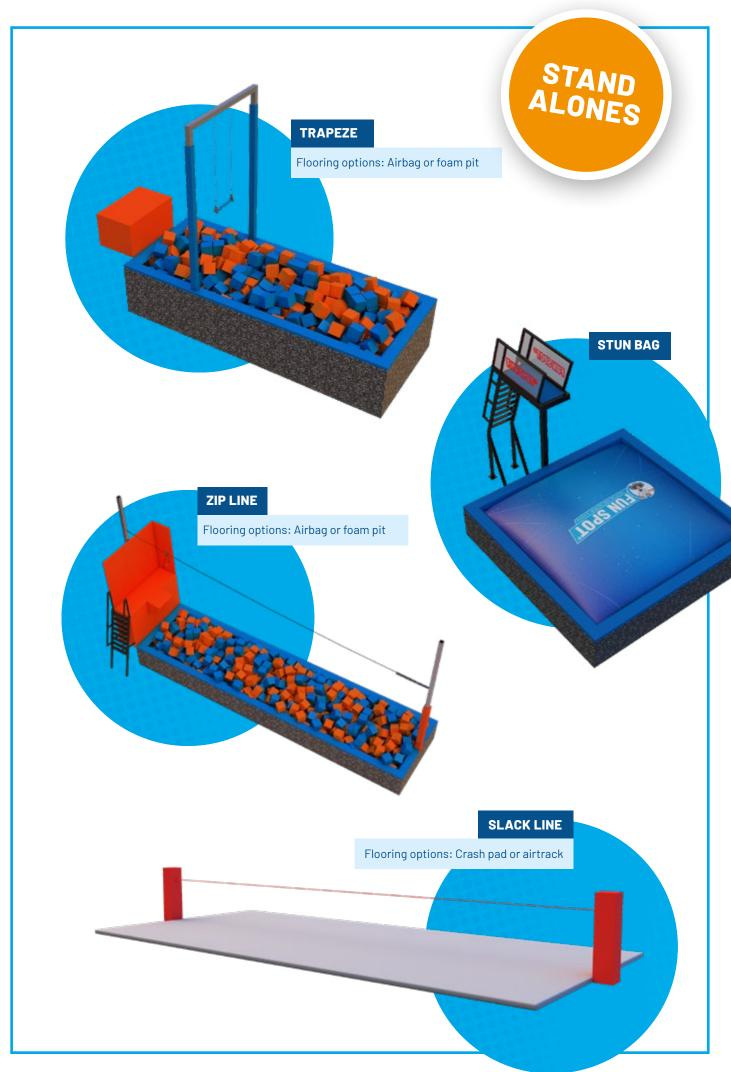
Minimum ceiling height

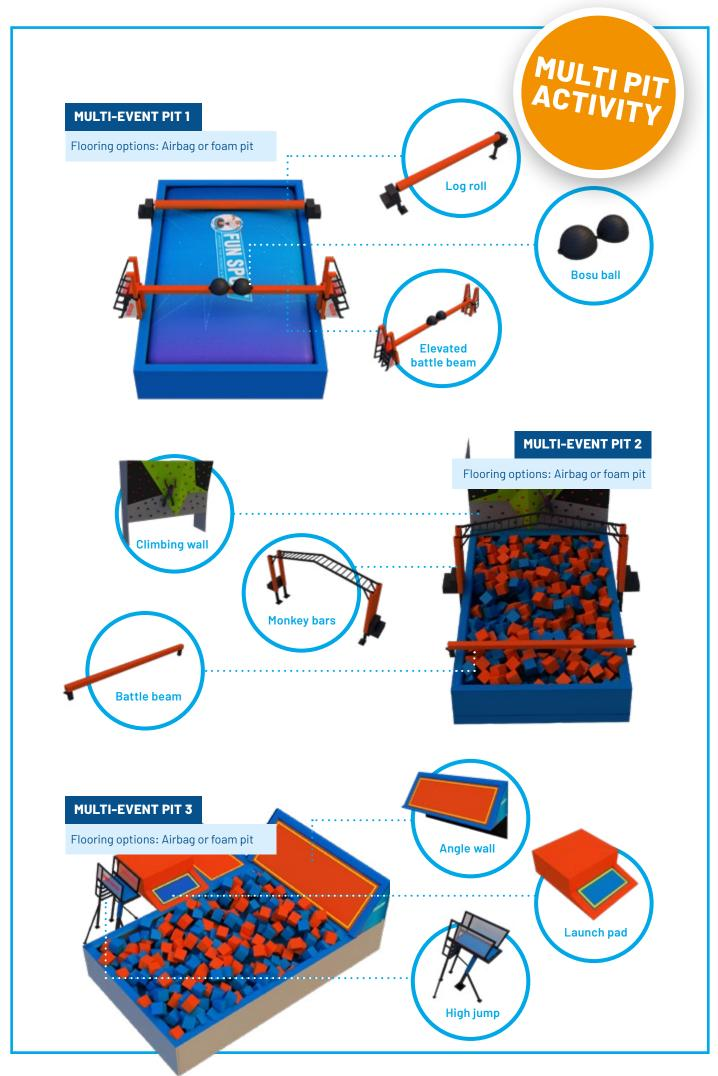
18 ft

Minimum area

263 sq ft









PARKOUR OVER TRAMP

Give your guests the opportunity to learn the art of moving. Beginners will be able to start out without fear and the more advanced will have the opportunity to try new tricks without risk.

Key features:

- → Parkour steps (2 options)
- → Padded block in different sizes
- → Perfect combined with Ninja Course

Technical info:

Capacity per hour	120 jumpers
Staff required	1 monitor shared with other attractions
Minimum ceiling height	18 ft
Minimum area	66 sq ft

How to customize it?




Color Customization of all the materials (see p.29)



Glow under UV light colors



Create your own graphics with our design team (E.g.: Your logo printed on the backboard)







VALO JUMP



Turn your guests into superheroes with a fully automated interactive game. Your guests can select the level of difficulty and the game.

Technical info:

Capacity per hour	20 jumpers
Minimum area	79 sq ft
Flooring options	trampoline or airtrack





INTERACTIVE GAMES AEROSTRIKE



Perfect for 1v1 duels, challenging players' stamina, timing and accuracy. Players compete to score the most points in 2 minutes.

Technical info:

Capacity per hour	40 jumpers
Minimum area	53 sq ft





REACTION WALLS



Individually or in a competitive mode, the players will score points with every correct hit, testing their reaction speed, visual alertness, hand-eye coordination and jumping accuracy.

Technical info:

Capacity per hour 40 jumpers

Minimum area 53 sq ft

Flooring options trampoline or airtrack











Take advantage of the height of your ceiling by proposing different types of fun climbing challenges that will appeal to young and old alike with the market leader in Fun Climbing.

Clip 'n Climb is the creator and the market leader in the Fun Climbing industry!

With over 50 unique climbing Challenges designed to stimulate several senses simultaneously, Clip 'n Climb is for everyone from 4 years upwards, regardless of climbing level.

\rightarrow	Safety	p.29
\rightarrow	Challenges	p.30
\rightarrow	Marketing Support	p.33
\rightarrow	Adventure zones	_p.34



SAFETY IS EVERYTHING



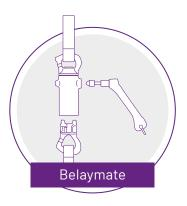
Safety is our watchword at Clip 'n Climb, and all our Challenges are designed to be hazard free. We extensively test them before adding them to our range. We have developed safety devices and procedures to improve safety and reduce staffing costs without neglecting the visitor experience:




The best auto belay system available on the market for complete peace of mind for climbers and operators.



Even if there is no specific regulation, we insist on providing you with safety surface to attenuate any impacts.



A clipping device to eliminate the risks of wrong attachment The Challenge only is accessible once the climber is perfectly attached. It allows climbers to be more independent.



Creates to control access to the Challenge, it signals its use and warns participants there is a climber above.

Technical info:

Capacity	Staff required	Minimum ceiling height	Minimum area
1,3 person / climbing line	1 monitor / 12 climbers	21 ft	28 sq ft / challenge



OUR CHALLENGES

With 3 exciting ranges and over 50 different Clip 'n Climb Challenges available in funky contemporary colors, Clip 'n Climb has huge appeal regardless of age or aptitude.



BIG CHEESE CORNERED CHECKERPLATE DETONATOR HEXED JUNGLE VINES LIGHTNING CRACK MORSE CODE ORBITAL PIXETRON RED SQUARE SPAGHETTI JUNCTION

PRIMA CHALLENGES





BOULDERING

The most effective climbing wall to incorporate into your park is the bouldering wall, which we can also modify to make a traverse wall. The height is limited so guests do not have to wear harnesses. Easy to do, this activity will suit all your customers.

Technical info:

Capacity	1 climber (climbing line) every 3 ft
Staff required	1 monitor / 12 climbers
Min ceiling height	9 ft
Minimum area	60 sq ft



CLIP 'N CLIMB MARKETING SUPPORT

As a member of our Clip 'n Climb global community, investors benefit from direct access to a full support plan from your project building to equipment and maintenance. A dedicated extranet is at your disposal to connect with Clip 'n Climb owners to share tips, ask for recommendations and download all the materials.

Brand support:









- → Brand Licensing
- → Brand Guidelines and Social Media Guidelines
- → Tools:
 - Collaterals: climbing passes, loyalty cards, posters...
 - Website and booking system (Our online booking system has proven extremely popular with users)
 - Proven marketing strategies and tips



2 adventure zone examples:

From 3 Challenges up to more than 50 lines, the possibilities are infinite to create your Clip 'n Climb area.

Here are some examples to give you some ideas:



STAND-ALONE



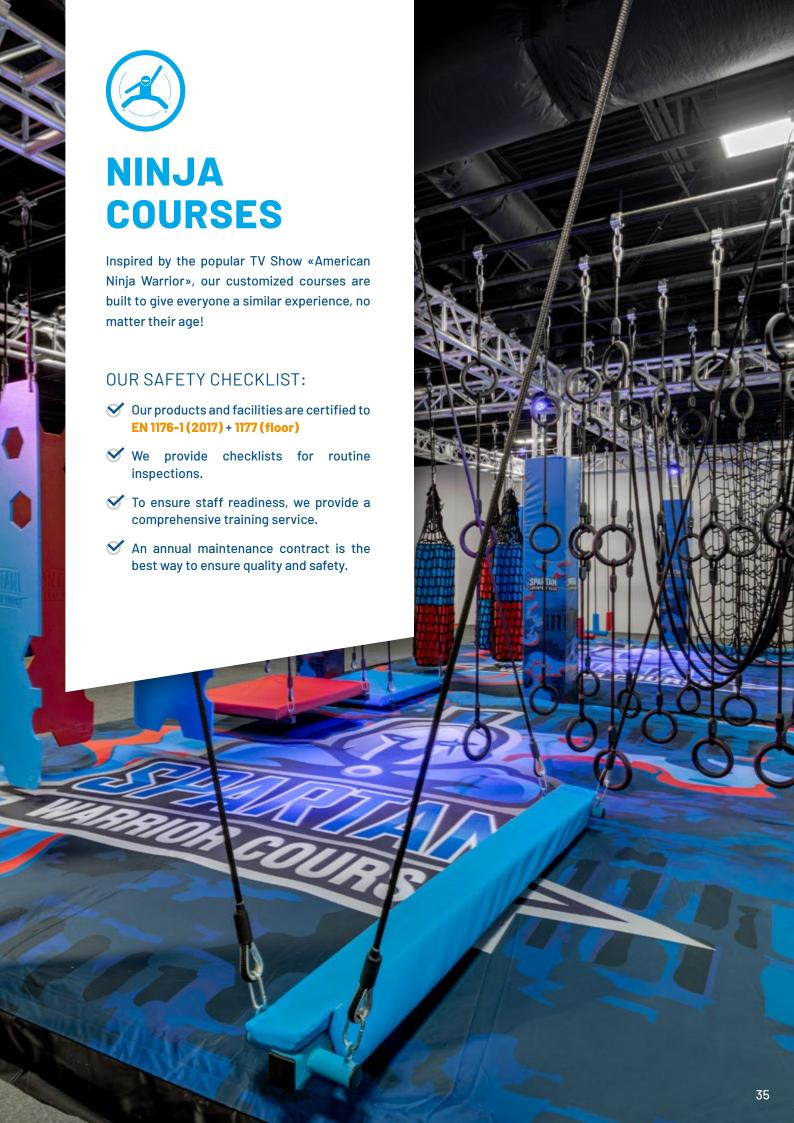
Example configuration

- → 8 challenges
- → 11 lines
- → 22 climbers

Big Cheese | Face to Face Twister | Aliens with lights Dry Ice | Stairway to Heaven Pixetron | Leap of Faith



 $42 \text{ ft} \times 54 \text{ ft} = 2268 \text{ ft}^2$ Available ceiling height = 27 ft



Key features:

- → Metal tube structure or Aluminium trussing
- → Half section available
- → Sold by unit
- Different exits possible: fireman post, ladder, airbag

- Different types of landing surfaces: foam cubes, airbag, crash pads.
- → 2 different types of high:
 - Ground based course over a foam pad.
 This is the only course available for the upper deck course.
 - Elevated course over an air-bag or a foam pit

Technical info:

Capacity	Staff required	Minimum ceiling height	Minimum area
120 players	1 monitor shared with other attractions	15 ft	66 sq ft / section

How to customize it?



Color Customization of all the materials (see p.43)



Glow under UV light colors



Create your own graphics with our design team



LED lights and signs



50 obstacles to choose from

Add interactivity to your Ninja:



TriggerTrac

Give your ninja run a whole new lease of life and create a real buzz in your park with this interactive timer! The fastest wins!



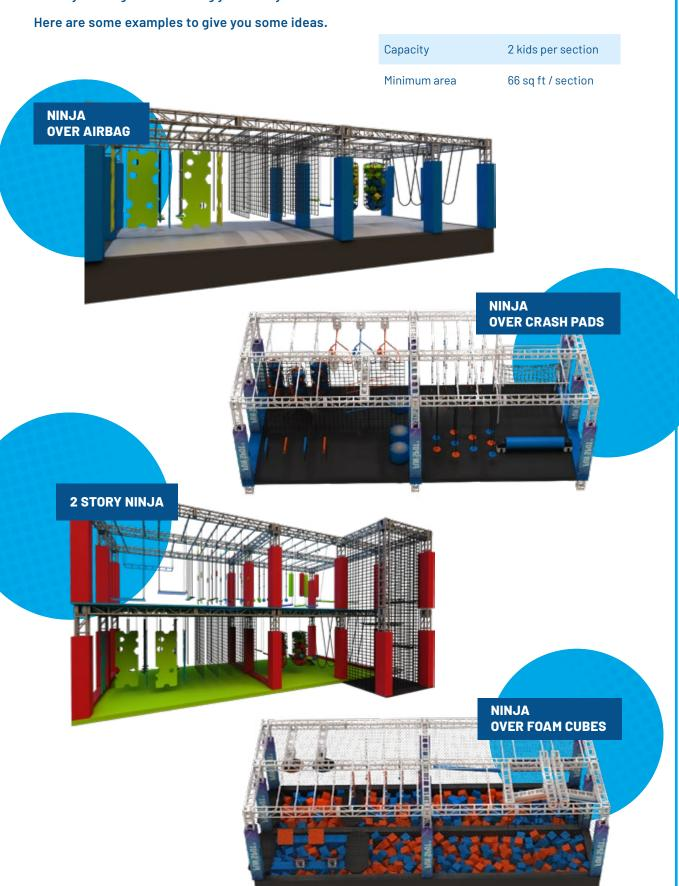
Ninja pods

Individually or as a team member, build up a big score as you climb, swing and jump around the ninja frame.



Render examples:

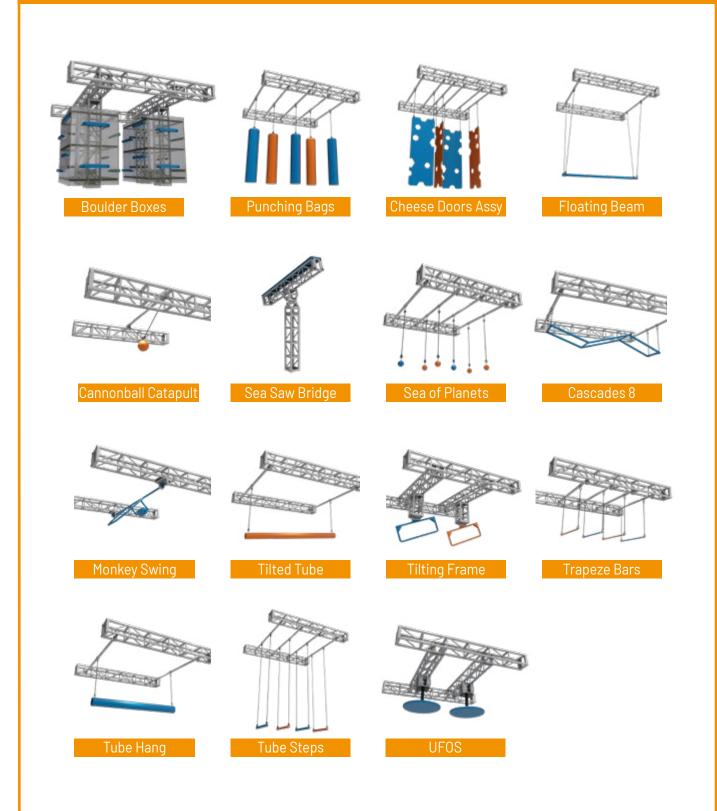
There are countless possibilities to create your own arena. The most important thing is to think about your target and how big you want your area to be.

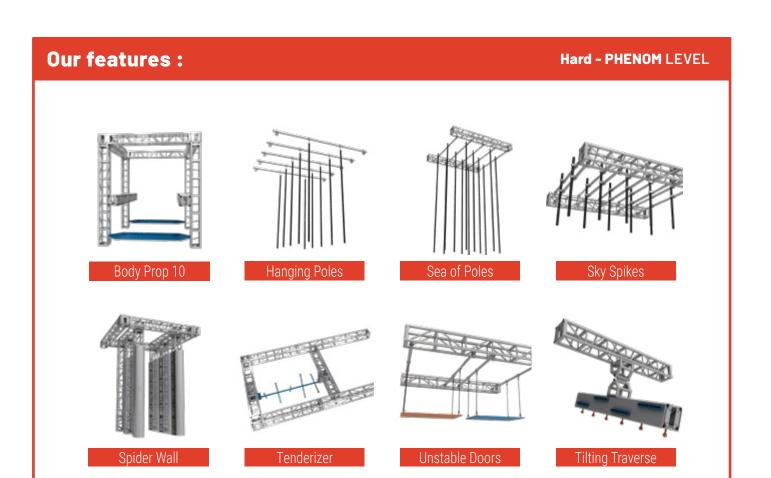



Our features: Easy - ROOKIE LEVEL



Our features: Medium - ACE LEVEL







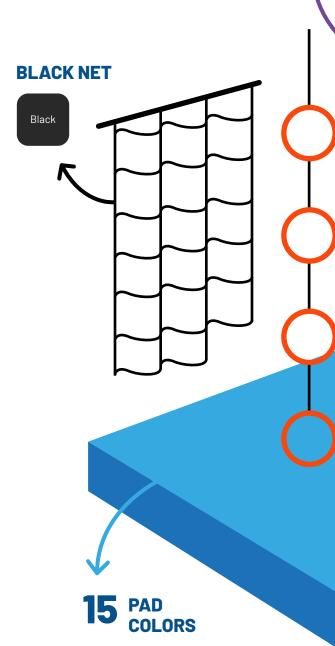
NINJA COLOR CUSTOMIZATION

Make your centre unique by mixing and matching from a wide variety of colors to create a 100% custom ninja course.



UNLIMITED OBSTACLE COLORS





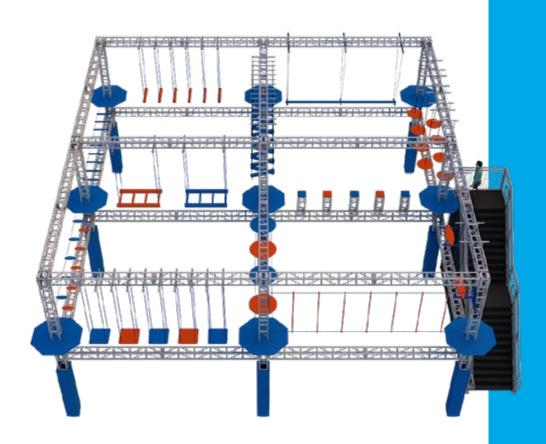


Key features:

- → Aluminium trussing
- → Modern look and feel
- → Zip Line integrated within the belay system
- → Uses safe roller continuous belay system
- → Can be installed above your other attractions

Technical info:

Capacity per hour	100 jumpers
Staff required	1 monitor
Minimum ceiling height	24 ft
Minimum area	66 sq ft



How to customize it?



Color Customization of all the obstacles materials



Glow under UV light colors



Create your own graphics with our design team (E.g.: Branded protection)



LED lights and signs



Timing system

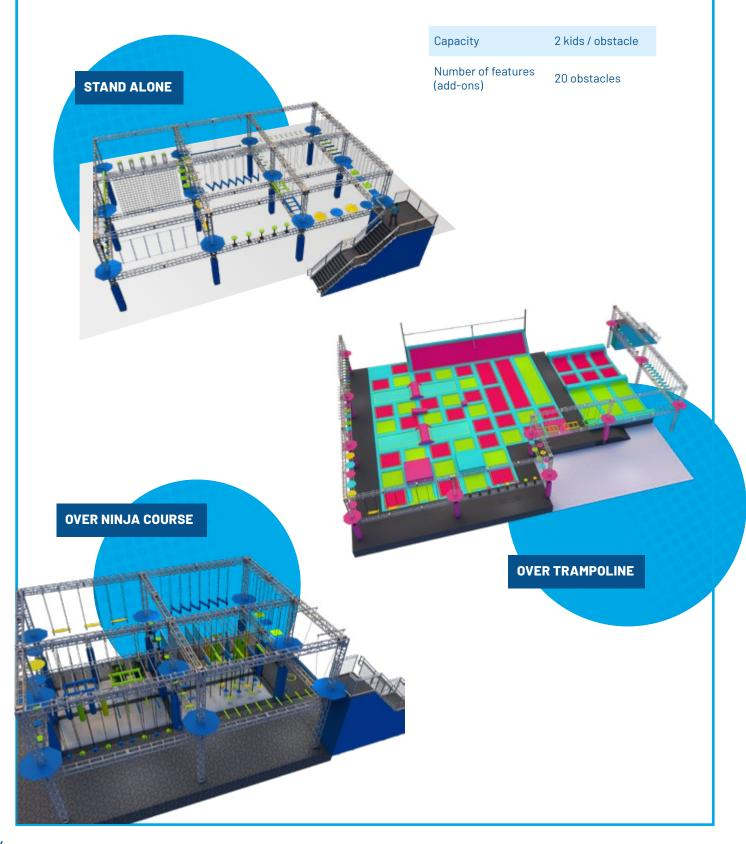


20 obstacles to choose from


3 ropes course examples:

There are countless possibilities to create your own arena. The most important thing is to think about your target and how big you want your area to be.

Here are some examples to give you some ideas.



Our features:






FREEDOM GAMING

Freedom Gaming is a team game designed to encourage teamwork. The objective for each team is to score as many points as possible by hitting as many pods before the time is up. The pods will be placed at different heights, which will encourage the groups to work as a team to get the highest points!

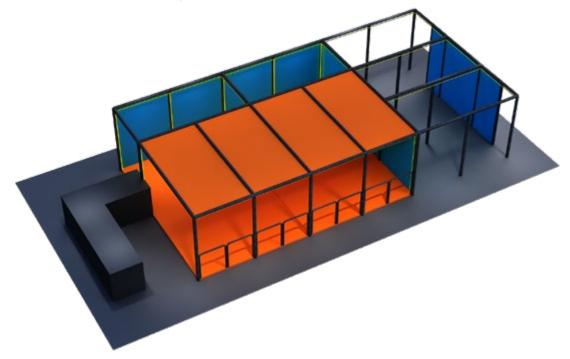
OUR SAFETY CHECKLIST:

- We provide checklists for routine inspections.
- To ensure staff readiness, we provide a comprehensive training service.
- An annual maintenance contract is the best way to ensure quality and safety



Key features:

- Reception area: 3 sizes (2 teams, 4 teams or 6 teams)
- → Fibreglass components and plastic slides are available in a range of colors.
- → Optional add-ons : LED Lights, upgrade slides/tunnels to fibre glass (artwork available), theming



How to customize it?



Team numbers 2, 4 or 6



Layout adaptable to any size space



Choose from 16+ activities



LED lights and signs



Theming

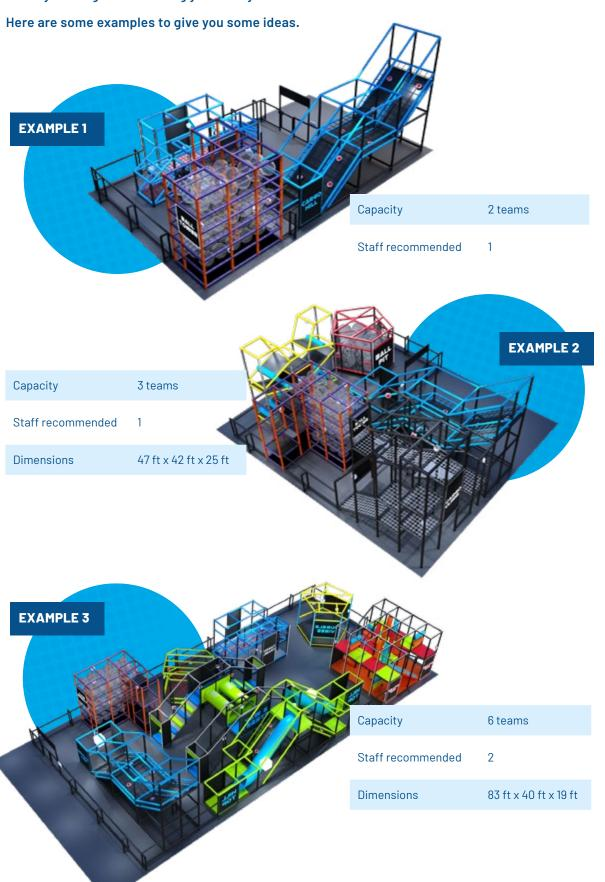


Team or free play

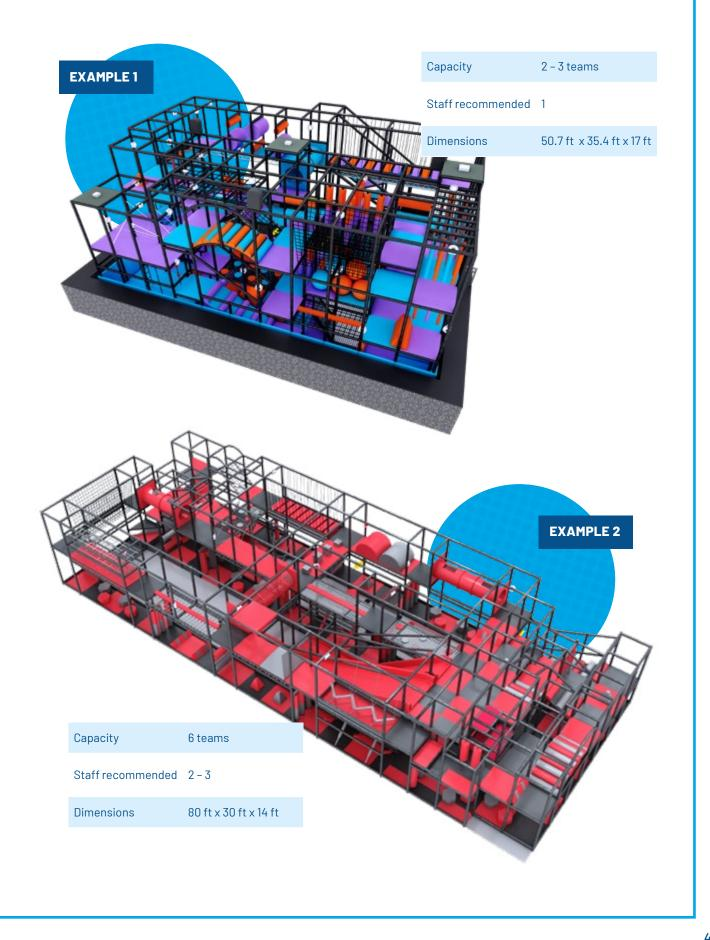
Staff required	Duration	Minimum area
1 to 3 (depending on size)	5, 10, 15 min	33 ft x 20 ft x 15 ft

3 Team mode examples :

There are countless possibilities to create your own arena. The most important thing is to think about your target and how big you want your area to be.



2 Free Game mode examples :



Our features:









2 Way Street

Ball Tower









Cargo Climb

Cargo Hill

Clip N Climb Slide









Great Pyramid

Hill Top

Jungle Vines



Jungle Web





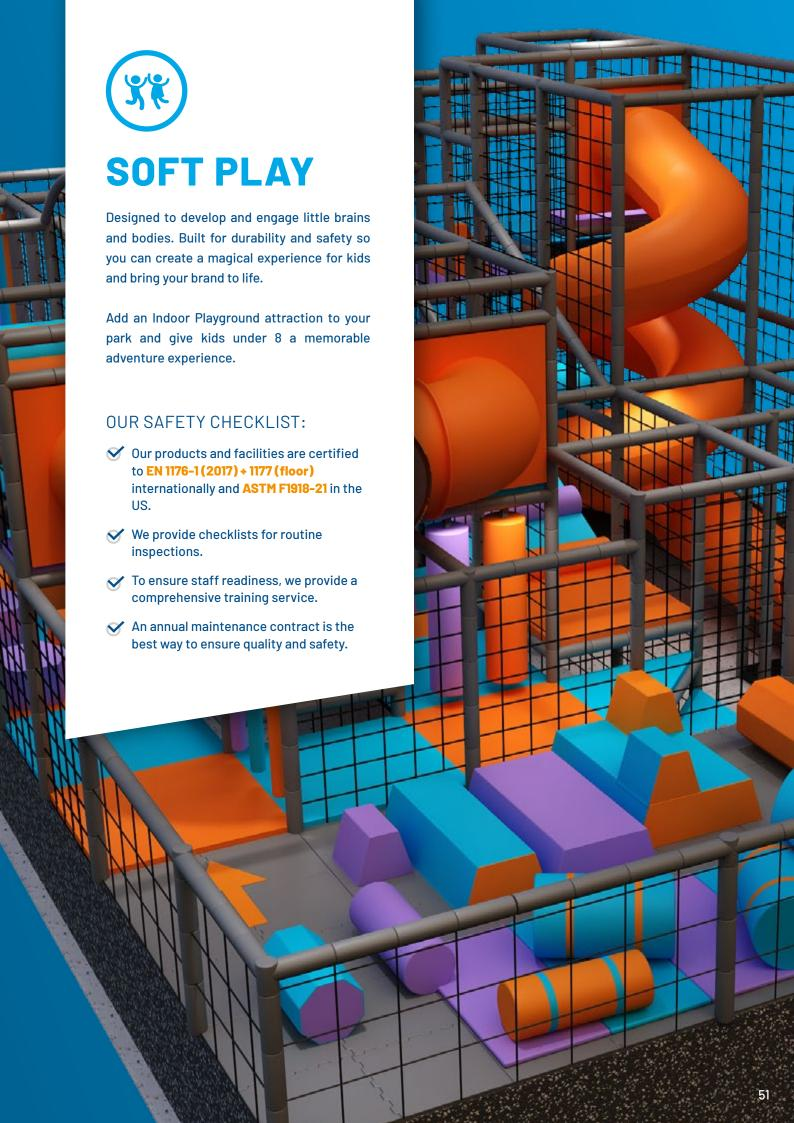
Roller Run





Color





Key features:

- → Custom-made attraction
- → Sustainable, long life products.
- Quality hand stitched artwork and creative design.
- Ability to design to multiple specifications and standards.
- Optional add-ons: LED Lights, interactive games and activities, sensory products
- → Safety Pads Polyurethane soft foam wrapped in vinyl cover

Technical info:

Staff required	Minimum ceiling height	Minimum area
1 monitor	15 ft	8 ft x 8 ft x 4 ft

How to customize it?



LED lights and signs



Layout from ground level to 10 levels




Choose from 24 activities




Theming Branding



Standard or Premium Specifications





Standard Softplay zones:

There are countless possibilities to create your own arena. The most important thing is to think about your target and how big you want your area to be.

Here are some examples to give you some ideas.





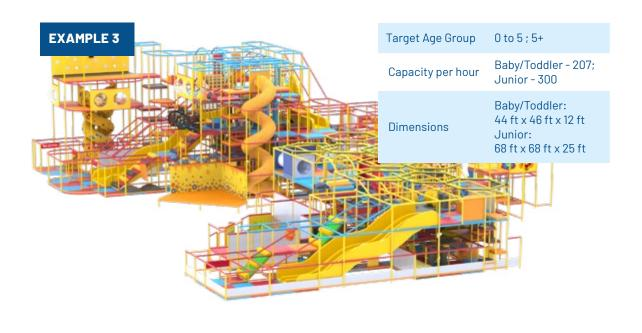
Target Age Group	2 to 6
Capacity per hour	31
Dimensions	16 ft x 16 ft x 13 ft



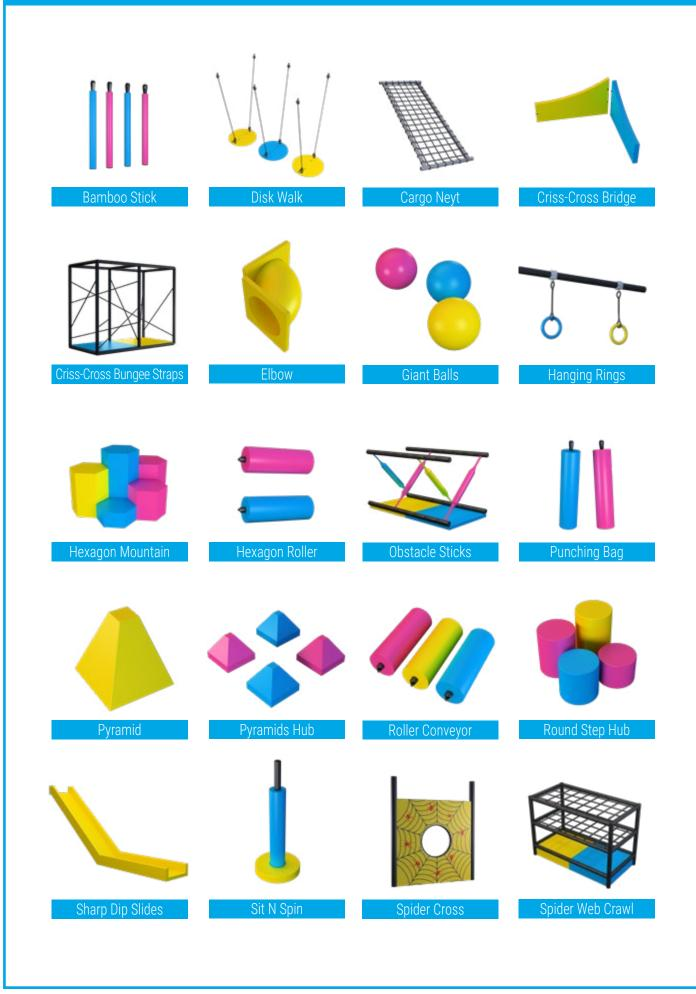
Premium Softplay zones:







Our features:



Our features:




Spiral Slide



Stepping Bridge



Stepping Cubes



Stepping Steps



Swing Pad




V Net Walk



Vertical Roller




Wave Slide




Web Deck Walk



Web Moon Walk



Wedge Pad



Wide Slides

SOFT PLAY CUSTOM COLOR

Make your center unique by mixing and matching from a wide variety of colors to create a 100% custom softplay.



Window Bubble

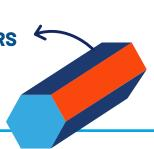


Worm



Zig Zag Steps







INTERACTIVE GAMES

\rightarrow	Valo Climb	p.58
→	Trailblazer	p.59
→	Powr Play	p.59
	Multi-sport Court	n Bí






ADDITIONAL ACTIVITIES VALO CLIMB



Thanks to our partners Valo Motion, we are able to offer you the most advanced augmented climbing wall: Valo Climb. It merges the idea of video game play with physical fitness. This technology makes the fun endless for all your guests.

Capacity per hour	Staff required	Min. ceiling height	Minimum area
20 players	1 monitor shared with other attractions	9 ft	63 sq ft





ADDITIONAL ACTIVITIES TRAILBLAZER



Players will be able to test their agility, scoring points by pressing the illuminated grips as they climb the easy-to-hold grips and comfortable foot-holes for trampoline socks. Can be played individually or up to 8 players at a time!

Technical info:

Capacity per hour	20 players
Staff required	1 monitor shared with other attractions
Min. ceiling height	9 ft
Minimum area	66 sq ft





POWR PLAY



With its flashing targets, exciting sound effects and fastpaced gameplay, PowrPlay is perfect for team games. Featuring electronic scoreboards tracking each goal scored and displaying the winning team and with a one-touch start button to launch the 4-minute game, it is easy to use.

Capacity per hour	40 players
Staff required	1 monitor
Min ceiling height	24 ft
Minimum area	132 sq ft






ADDITIONAL ACTIVITIES MULTI-SPORT COURT

A versatile and innovative sports surface designed for various physical activities. It's like walking on a cloud, making every move feel light and effortless. Whether you're shooting hoops, spiking a volleyball, or scoring a soccer goal, it's all smiles and laughter on this fun-filled surface. It's the kind of place where you can unleash your inner athlete while feeling safe and happy.

Capacity per hour	Staff required	Min ceiling height	Minimum area
150players	1 monitor	18 ft	200 sq ft





0

ADVENTURE PARK EXAMPLES

Wondering what your park can look like regarding your building size and budget? Have a look at some examples below.

\rightarrow	Park 20x20m	.p.64
\rightarrow	Park 32x25m	p.65
\rightarrow	Park 40x30m	p.66
-	Reference examples	n 6




Adventure park – 66 ft x 66 ft

- 01 Main Court
- 02 Air Bag
- 03 Ninja Course
- Clip 'n Climb

→ Building size recommendation:

2133 ft² including offices, birthday rooms, bathrooms, cafeteria

→ Capacity: 60 users per hour



✓ Artistic & Graphic design

✓ Customized attraction

✓ Project Management

park layout

Raised flooring

✓ Installation

✓ Nets

✓ Padded walls

✓ Glow trampolines

✓ Airbags from BigAirBag

✓ Rugged Interactive units

⋖ Harnesses

✓ Helmets

♂ TrueBlue

✓ Installation

✓ Project Management

✓ Design

Adventure park – 105 ft x 82 ft

- Clip 'n Climb
- 01 Reaction Walls
- 02 Multi-Event Pit
- 03 Parkour
- 04 Ninja Course
- 05 Log Roll
- 06 2 Basketball Courts



08 Racing Zipline


- CLIP 'N CLIMB AREA INCLUDES
- ✓ 13 Challenges
- ✓ Harnesses
- ✓ Helmets
- **♂** TrueBlue
- ✓ Design
- ✓ Project Management
- ✓ Installation

→ Building size recommendation:

4265 ft² including offices, birthday rooms, bathrooms, cafeteria

→ Capacity:

106 users per hour



- ✓ Artistic & Graphic design
- Customized attraction park layout
- ✓ Project Management
- ✓ Installation
- Raised flooring

- Railings and Stairs
- ✓ Nets
- ✓ Padded walls
- ✓ Glow trampolines
- ✓ Airbags from BigAirBag
- ✓ Rugged Interactive units

08

Adventure park - 40m x 30m

- O1 Performance Trampoline
- 02 Super Tramp
- 03 Racing Zipline
- 04 Kids Court
- 05 Main Court
- 06 Multi-Event Pit
- Multi Entry Foam pit

- 08 Trapeze Bar
- 09 Selfi Cam
- 10 Aerostrike
- 11 The Survivor
- 12 Ropes Courses
- 13 ValoJump
- Clip 'n Climb

→ Building size recommendation:

6562 ft² including offices, birthday rooms, bathrooms, cafeteria

→ Capacity:

132 users per hour




- ✓ 12 Challenges
- **⋖** Harnesses
- ✓ Helmets
- **♂** TrueBlue
- ✓ Design
- Y Project Management
- ✓ Installation

- ✓ Artistic & Graphic design
- Customized attraction park layout
- ✓ Project Management
- ✓ Installation
- Raised flooring
- Railings and Stairs

- ✓ Nets
- ✓ Padded walls
- ✓ Glow trampolines
- ✓ Airbags from BigAirBag
- ✓ Rugged Interactive units
- ✓ Valo Jump Unit
- ✓ Harnesses
- ✓ Safe Roller for Ropes Course

REFERENCE EXAMPLES























TESTIMONIALS



JEREMY HALL - Director, Rebound UK

"Fun Spot did everything to perfection! I can't tell you how comforting it was to know that my questions would be answered within 24 hours. My park has been open for some time now, and I cannot say enough great things about the build quality. The manufactured structure and softer components are beautiful and reliable. I honestly can say that Fun Spot made my park better than I could have ever imagined."



DUSTIN PELLETIER - Owner, Big Air Spartanburg

"When we chose Fun Spot, we chose American made parts and labour. It was a breath of fresh air to know that I was their top priority from start to finish. Building a park can be stressful, but Fun Spot made it, well – fun and exciting. I've started a lifelong relationship with everyone that helped with our park."



DARREN HEDGES - Director of Air Hop in UK, Germany and Sweden

"We had a trampoline that was damaged. I called up Fun Spot on a Wednesday afternoon, they made the trampoline that evening, shipped it the next day, and by Friday lunch time it was fitted and repaired."



BETHANNE BROWNING - Owner of The Factory

"Fun Spot sent a trainer to help me as I opened this first park. I really didn't know what to expect and they sent someone to help me. She helped me train my staff and just kind of showed me how to run a trampoline park – every aspect of it. That was very, very helpful when you are starting out in this industry."

CONTACT US FOR MORE INFORMATION!

sales@funspot.com



We Manufacture Fun!



Let's talk about everything you need to open and manage a successful family entertainment center. sales@funspot.com 706.376.8989

in (funspot.com







an **ABÉO** company